# CONDO REPORT

third quarter 2018 greater seattle-eastside





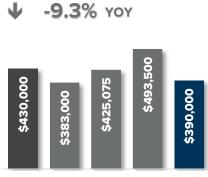
LOCALINSEATTLE.COM

206.232.0446 | windermeremercerisland.com

## Q3 EASTSIDE CONDO quarterly report

#### Percentage change Q3 2017 to Q3 2018

#### SOUTH BELLEVUE



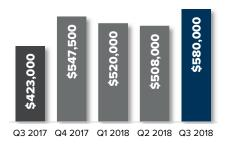
Q3 2017 Q4 2017 Q1 2018 Q2 2018 Q3 2018

EAST BELLEVUE

↑ 37.1% YOY

**KIRKLAND** 

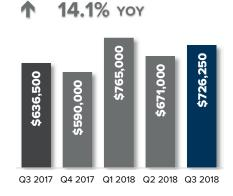
17.6% YOY



#### **MERCER ISLAND**



#### WEST BELLEVUE

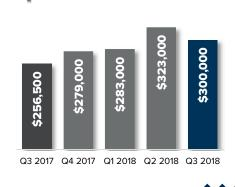


#### REDMOND

19.1% YOY



LAKE FOREST PARK ↑ 17.0% YOY



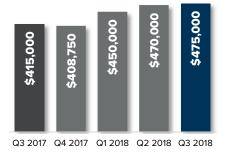
© Copyright 2018 Windermere Mercer Island. Information and statistics derived from Northwest Multiple Listing Service.

LOCALINSEATTLE.COM

Community info and market data for Seattle, Mercer Island & the Eastside

EAST LK SAMMAMISH

14.5% YOY



**WOODINVILLE**▲ 6.3% YOY



\$552,500 \$495,000 \$656,000 \$571,000 \$650,000



# Q3 SEATTLE CONDO quarterly report

#### Percentage change Q3 2017 to Q3 2018

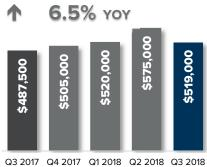
#### WEST SEATTLE

↑ 25.0% YOY



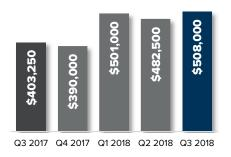
Q3 2017 Q4 2017 Q1 2018 Q2 2018 Q3 2018

#### CAPITOL HILL MADISON PARK




#### **BALLARD-GREEN LAKE**

↑ 26.0% YOY



#### **LECSHI & MT BAKER**

7.2% YOY



Q3 2017 Q4 2017 Q1 2018 Q2 2018 Q3 2018

#### QUEEN ANNE MAGNOLIA

-4.8% YOY



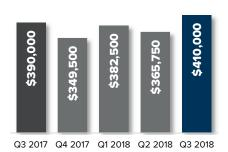
Q3 2017 Q4 2017 Q1 2018 Q2 2018 Q3 2018

#### NORTH SEATTLE ↓ -8.0% yoy



#### **SODO & BEACON HILL**

↑ 5.1% YOY



#### DOWNTOWN SEATTLE BELLTOWN

RICHMOND BEACH SHORELINE



© Copyright 2018 Windermere Mercer Island. Information and statistics derived from Northwest Multiple Listing Service.



206.232.0446 | windermeremercerisland.com

WINDERMERE MERCER ISLAND

### A savvy way to search HOMES & STATS ONLINE



Looking for real-time information on today's real estate market? If so, your search is over!

We publish weekly residential and waterfront reports, along with monthly and quarterly overviews, to **LocalinSeattle.com**, providing a summary analysis of what's happening each week in 18 different residential and condo micro-markets throughout Seattle, Mercer Island and the Eastside.

In addition to statistical data, you'll find resources for researching homes and neighborhoods, community profiles, maps, links and school data. And, you can search for every property listed for sale–by any real estate company on **WindermereMI.com**.



### Windermere MERCER ISLAND

We earn the trust and loyalty of our brokers and clients by doing real estate exceptionally well. The leader in our market, we deliver client-focused service in an authentic, collaborative and transparent manner and with the unmatched knowledge and expertise that comes from decades of experience.

Centrally located on Mercer Island, our team of Realtors® serve Seattle, Mercer Island, and greater Eastside. Our neighborhood and community engagement goes beyond being avid supporters of Island and regional organizations and events—we are active neighbors and volunteers who enjoy making a difference in our world.

